48" RAKSHA HAMMERED COPPER JAPANESE SOAKING TUB

SKU: 919030

Code: SH473922,SH473923,SH473924,SH473928,SH473930,SH473931,SH473932,SH473936,SH479921,SH479922



CSA B45.12/IAPMO Z402



FEATURES

Design: Industrial

Product Finish: Antique Copper Patina

Material: Copper Length: 48" Width: 33-1/2" Height: 34"

Water Depth To Overflow: 26-1/2" Exterior Treatment: Hammered Interior Treatment: Hammered Metal Gauge/Thickness: 16 Gauge

Faucet Included: No

Shape: Oval

Water Depth to Rim: 29-1/4" Tub Overflow: Optional Tub Material: Copper Tub Interior Length: 39" Tub Interior Width: 30"

Tap Deck: No

Faucet Drillings: No Drillings Tub Weight Uncrated (lbs): 242 Tub Weight Crated (lbs): 352

48" RAKSHA HAMMERED COPPER JAPANESE SOAKING TUB

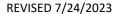
SKU: 919030

Code: SH473922,SH473923,SH473924,SH473928,SH473930,SH473931,SH473932,SH473936,SH479921,SH479922



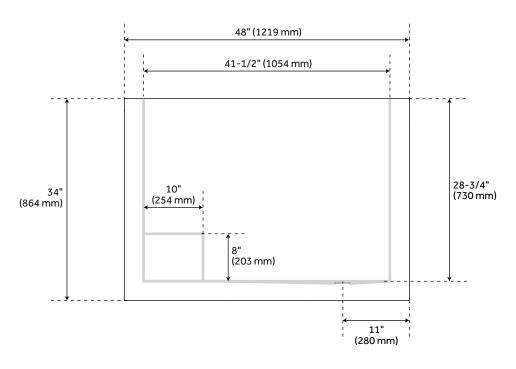
ADDITIONAL FEATURES

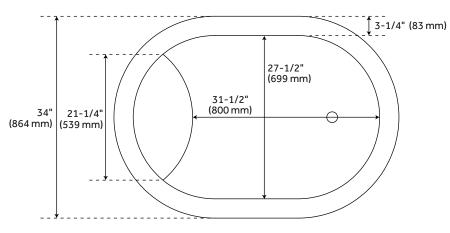
- Hand-polished finish.
- Patina applied using French hot process, so color is ingrained in the copper.
- Tubs are handmade and therefore unique. Expect slight variations in finish and dimensions (± 1").
- Requires wall-mount or floor-mount tub filler.
- Overflow option includes a Standard overflow which remains open to allow water into the drain.
- To keep the tub in premium condition, it is recommended to not use anything abrasive for bathing or cleaning, including products like Epsom salts, bristle brushes, and harsh soaps.
- Optional Quick Connect Drop-In Drain Kit Includes:
 - Floor Plate, 1-1/2" PVC Pipe, 2" x 1-1/2" Trap Adapters, 1 Brass Threaded, 1 Brass Unthreaded Tailpiece and Plug.
 - Installs above your subfloor, but underneath your cement floor or tile, so you do not need access below the fixture.

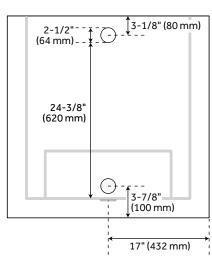


48" RAKSHA HAMMERED COPPER JAPANESE SOAKING TUB

SKU: 919030







All dimensions and specifications are nominal and may vary. Use actual products for accuracy in critical situations.