## 72" SHEBA ACRYLIC DOUBLE-SLIPPER TUB - AIR MASSAGE

#### SKU: 919180-AIR

Code: SH456351, SH456352, SH456353, SH456354, SH456355, SH456356, SH456357, SH462577, SH462578, SH462579, SH462580, SH462581, SH462582, SH462583



ASSE 1016 Type P/T

### FEATURES

Features: Integral Drain & Overflow Design: Modern Product Finish: White Material: acrylic Length: 72" Width: 31" Height: 28-1/2" Depth: 17-3/4" **Overflow Hole: true** Water Depth To Overflow: 15-3/8" **Exterior Treatment: Smooth** Interior Treatment: Smooth Drain Finish: White Faucet Included: No Shape: Oval Size: 72 in Remote Included: Yes Tub Overflow: Yes Integral Drain & Overflow: Yes Tub Material: Acrylic Tub Interior Length: 43-3/4" Tub Interior Width: 19-1/4" Tap Deck: No Faucet Drillings: No Drillings Water Capacity (Gallons): 70 **Built-In Adjusters: Yes** Tub Weight Uncrated (lbs): 186 Tub Weight Crated (lbs): 276 Blower: Yes Number of Jets: 12 Jet Color: White

REVISED 3/27/2023

## 72" SHEBA ACRYLIC DOUBLE-SLIPPER TUB - AIR MASSAGE

#### SKU: 919180-AIR

Code: SH456351, SH456352, SH456353, SH456354, SH456355, SH456356, SH456357, SH462577, SH462578, SH462579, SH462580, SH462581, SH462582, SH462583

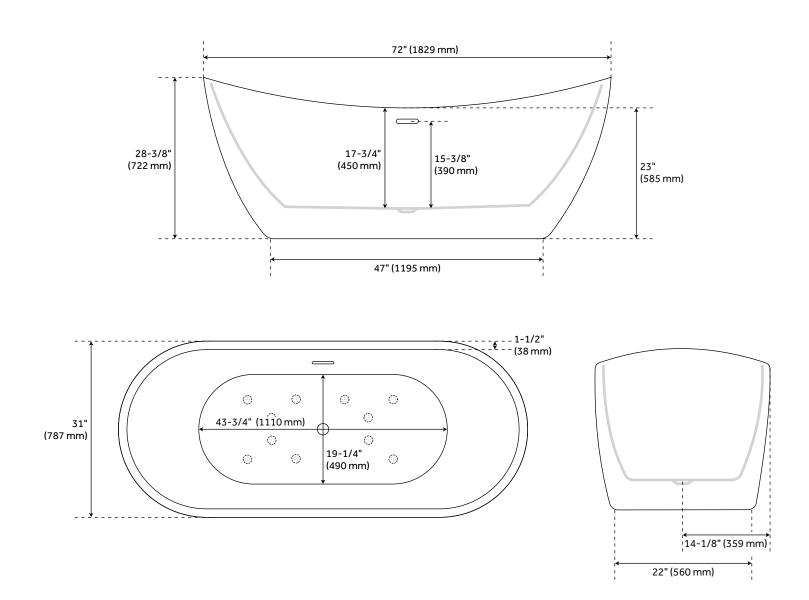


### ADDITIONAL FEATURES

- All dimensions are (± 1/2").
- Formed of two 3.8mm acrylic sheets, the air between acting as a thermal insulator.
- Air tub features 12 air jets that massage and relax. Remote control works within 15-foot radius and is designed to float. Tub and air system come fully assembled.
- Foam Insulation option: increases heat retention and prevents condensation due to water and air temperature fluctuations.
- Optional Quick Connect Drop-In Drain Kit Includes:
- Floor Plate, 1-1/2" PVC Pipe, 2" x 1-1/2" Trap Adapters, 1 Brass Threaded, 1 Brass Unthreaded Tailpiece and Plug.
- Installs above your subfloor, but underneath your cement floor or tile, so you do not need access below the fixture.

# 72" SHEBA ACRYLIC DOUBLE-SLIPPER TUB -AIR MASSAGE

SKU: 919180-AIR



All dimensions and specifications are nominal and may vary. Use actual products for accuracy in critical situations.



See Website For Warranty Information signaturehardware.com/warranty

signature hardware.com

# 72" SHEBA ACRYLIC DOUBLE-SLIPPER TUB -AIR MASSAGE

### SKU: 919180-AIR

### **COMPONENTS LIST**

- BM-TWP BALL CHECK VALVE JETS
- MANI-SD-A SECURITY DEVICE
- MAN-A-4-AC MANIFOLD
- SILVER SLS+ VARIABLE SPEED BLOWER

### INSTALLATION

Install blower behind a wall (with an access panel) or in a closet. Blower can also be installed under floor. Ensure the security device, MANI-DS-A, is at least:

• 2" Above the tub rim

Security device and hose can be mounted in wall

### **REMOTE CONTROL**

- CG+/RTC-SENSOR-WP
- 12-15 YEAR BATTERY LIFE

### **INSIDE OF BATH**

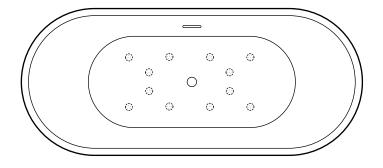
• (12) MAXI AIR JETS WITH 24 OPENINGS

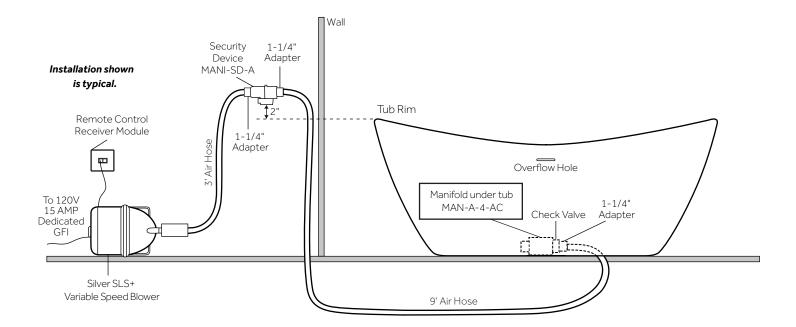




ELBOWS FOR AIR JETS

TEES FOR AIR JETS





All dimensions and specifications are nominal and may vary. Use actual products for accuracy in critical situations.



See Website For Warranty Information signaturehardware.com/warranty