HINSON TUB AND SHOWER SET WITH MODERN SLIDE **BAR**

SKU: 930917

Code: SH414862, SH414863



FEATURES

Installation Type: Wall Mount

Features: Hand Shower Included; Thermostatic; Tub Spout

Included

Design: Modern Material: Brass

Base Plate Height: 7-7/8" Assembly Required: Yes Handle Type: Lever

Installation Type: Wall Mount Base Plate Width: 5-3/4" Shower Head Material: Brass Slide Bar Length: 29-1/2"

Hand Shower Hose Length: 60" Hand Shower Flow Rate: 1.8 gpm

Rainfall Shower Head Flow Rate: 1.8 gpm

REVISED 3/29/2023

HINSON TUB AND SHOWER SET WITH MODERN SLIDE BAR

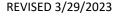
SKU: 930917

Code: SH414862, SH414863



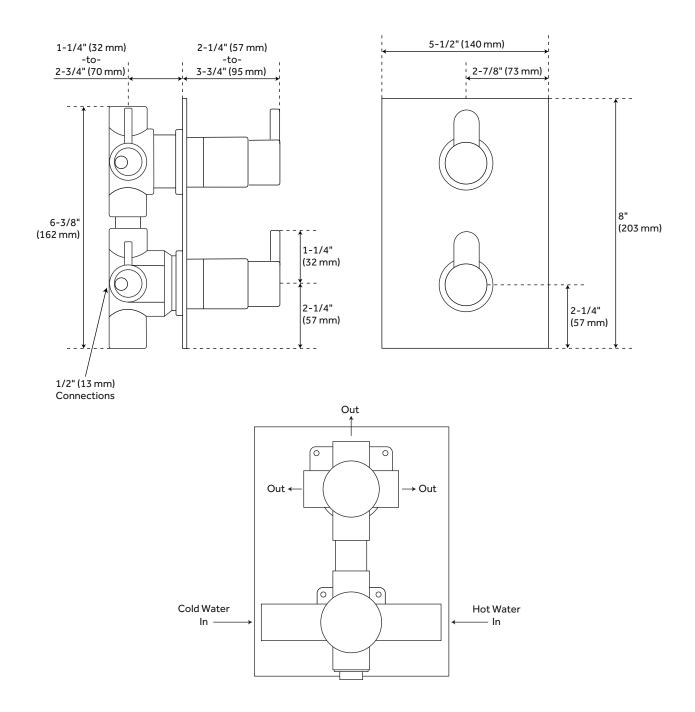
ADDITIONAL FEATURES

- Solid brass construction.
- Shower system includes a wall-mount slide bar with hand shower, hand shower water connection, three body jets, tub spout, and a thermostatic 3-way in-wall diverter.
- Diverter trim measures 5-3/4" L x 7-7/8" H.
- Diverter min/max installation depth: 1-1/2" 2-1/8".
- Thermostatic technology keeps shower temperature ± 1 degree Celsius.
- Swivel body sprays overall dimensions: 2-1/2" diameter; spray dimensions: 1-1/8" diameter.
- Swivel body sprays projects 2-1/2" from wall.
- Body spray features a metal ball joint for swivel function and a 1/2" NPT male thread inlet.
- Slide bar center-to-center measurement: 27-5/8".
- Slide bar overall height: 29-1/2".
- Hand shower spray area: 3/8" L x 2-3/8" H.
- Hand shower water connection features a 1/2" IPS connection.
- 3-way diverter features 1/2" IPS inlets, and controls water flow between 3 shower outlets.
- Diverter includes the valve and metal lever handles.
- For water outlet configuration options consult a professional for installation.
- The diverter directs water to one spray function at a time.



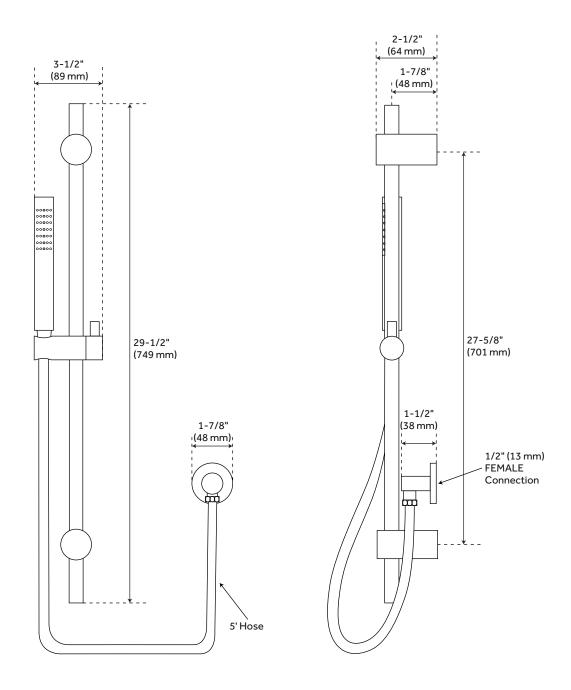
HINSON THERMOSTATIC CONCEALED MIXER WITH 3-WAY DIVERTER

SKU: 930917



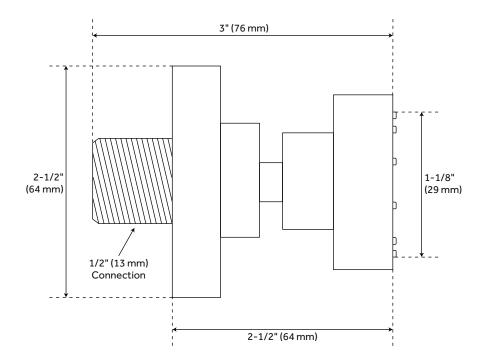
HINSON HAND SHOWER

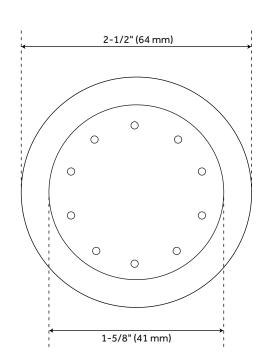
SKU: 930917



HINSON BODY SPRAY

SKU: 930917





HINSON TUB SPOUT

SKU: 930917

