33" ATLAS STAINLESS STEEL FARMHOUSE SINK -**CURVED APRON - MATTE GOLD**

SKU: 944650 Code: SH441080



FEATURES

Length: 33" Width: 21" Height: 9"

Number of Basins: 1

Sink Installation: Farmhouse Product Color: Matte Gold Faucet Centers: No Faucet Hole

Basin Length: 31" Basin Width: 17"

Fits Drain Hole Size: 3-1/2" **Exterior Treatment: Smooth** Interior Treatment: Smooth Metal Gauge/Thickness: 16 Gauge

Drain Included: Optional Faucet Included: No

Sink Material: Stainless Steel Basin Configuration: Single Apron Design: Curved Water Depth to Rim: 8-5/8" Apron Front Rim Thickness: 3" Faucet Holes: No Faucet Hole

REVISED 3/31/2023

33" ATLAS STAINLESS STEEL FARMHOUSE SINK - CURVED APRON - MATTE GOLD

SKU: 944650 Code: SH441080




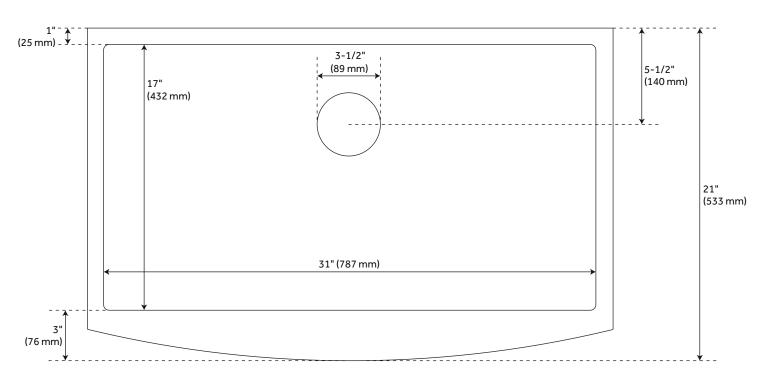
ADDITIONAL FEATURES

- Sound insulation coating/pads on sides and bottom.
- Rear drain location.
- Sink Grid Dimensions: 30-9/16" L x 16-9/16" W

33" ATLAS STAINLESS STEEL FARMHOUSE SINK - CURVED APRON - MATTE GOLD

SKU: 944650 SHAT3321ZAMG

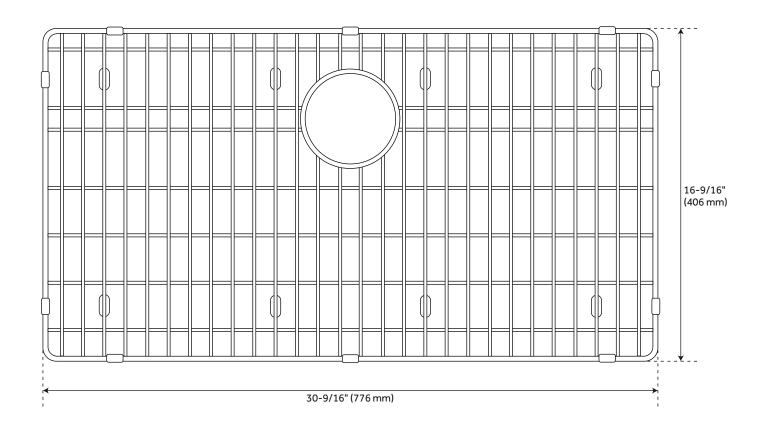




All dimensions and specifications are nominal and may vary. Use actual products for accuracy in critical situations.

OPTIONAL SINK GRID FOR 33" ATLAS FARMHOUSE SINK

SKU: 944650 SHG3117GM



All dimensions and specifications are nominal and may vary. Use actual products for accuracy in critical situations.