54" MIYA CAST IRON ROLL-TOP CLAWFOOT TUB - 3-3/8" WALL HOLES - BALL & CLAW

SKU: 946166-54-WH

Code: SH307191, SH475729, SH307192, SH475730, SH307193, SH475731, SH307194, SH475732, SH307195, SH475733



FEATURES

Design: Traditional Product Finish: White

Length: 54" Width: 30-1/4" Height: 24"

Water Depth To Overflow: 12"

Exterior Treatment: Hand-Smoothed Painted White

Interior Treatment: White Porcelain Enamel

Faucet Included: No Shape: Specialty Feet Material: Cast Iron Tub Overflow: Yes Tub Material: Cast Iron Tub Interior Length: 31-1/2" Tub Interior Width: 18" Feet Type: Ball & Claw

Tap Deck: No

Faucet Drillings: Roll Top - 3-3/8" Wall Holes

Water Capacity (Gallons): 29 Built-In Adjusters: Yes

Tub Weight Uncrated (lbs): 290

REVISED 3/28/2023

54" MIYA CAST IRON ROLL-TOP CLAWFOOT TUB - 3-3/8" WALL HOLES - BALL & CLAW

SKU: 946166-54-WH

Code: SH307191, SH475729, SH307192, SH475730, SH307193, SH475731, SH307194, SH475732, SH307195, SH475733



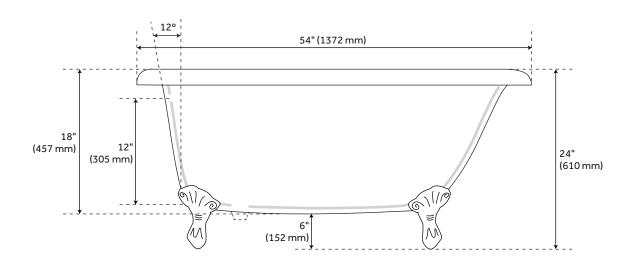
ADDITIONAL FEATURES

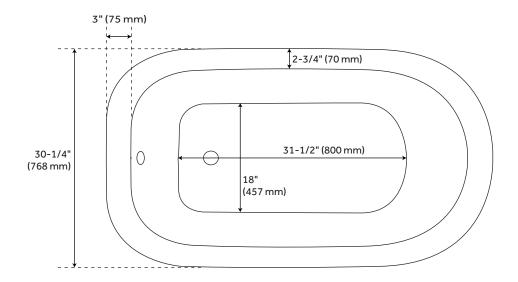
- Overflow Drain will include: Extended Pop-Up Drain with Swivel Head, a Daisy Wheel overflow, which remain open to allow water into the drain.
- If drain is selected, the drain finish will match the feet.

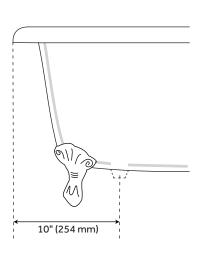
REVISED 3/28/2023

54" MIYA CAST IRON ROLL-TOP CLAWFOOT TUB - 3-3/8" WALL HOLES - BALL & CLAW FEET

SKU: 946166-54-WH







All dimensions and specifications are nominal and may vary. Use actual products for accuracy in critical situations.