### VILAMONTE FREESTANDING TUB FAUCET WITH HAND **SHOWER**

SKU: 948665

Code: SHVLFS2000G, SHVLFS2000G, SHFSR2000WS, SHVLFS2000G, SHFSR2000WS



#### **FEATURES**

Installation Type: Freestanding Features: Hand Shower Included

Design: Modern Width: 12-1/2" Height: 43-1/2"

Faucet Centers: Single-Hole

Drain Included: No Handle Type: Lever

Hand Shower Hose Length: 58" Hand Shower Material: Zinc

Height To Spout: 40" Spout Reach: 9"

Ceramic Disc Cartridges: Yes Hot and Cold Indicators: No Handle Material: Metal Tub Faucet Material: Metal Height to Control Valve: 30-3/4"

ASME A112.18.1/CSA B125.1

REVISED 3/17/2023

### VILAMONTE FREESTANDING TUB FAUCET WITH HAND SHOWER

SKU: 948665

Code: SHVLFS2000G, SHVLFS2000G, SHFSR2000WS, SHVLFS2000G, SHFSR2000WS



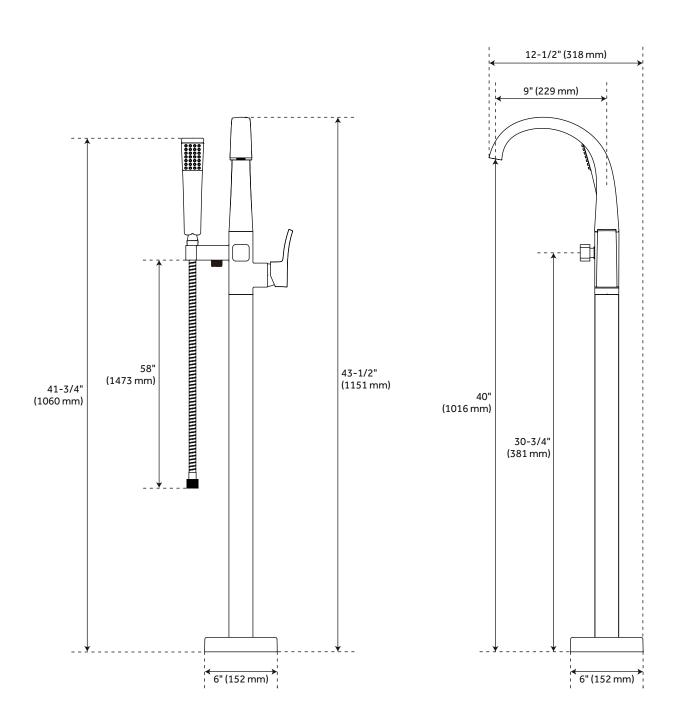
#### **ADDITIONAL FEATURES**

(ISI) SIGNATURE HARDWARE

- Spout max. flow rate: 8 gpm (30 L/min) @ 60 psi.
- Hand shower max. flow rate: 1.8 gpm (6.8 L/min) @ 80 psi.
- Single function hand shower (full spray).
- Integral diverter to hand shower.
- Handshower includes factory installed backflow prevention check valve.
- Optional rough-in valve includes stops.
- Underfloor access is required for proper installation. Installation on an existing concrete slab will require cutting and concrete removal.

## VILAMONTE FREESTANDING TUB FAUCET WITH HAND SHOWER

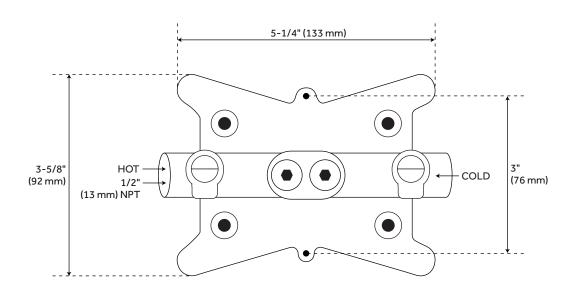
SKU: 948665 SHVLFS2000G

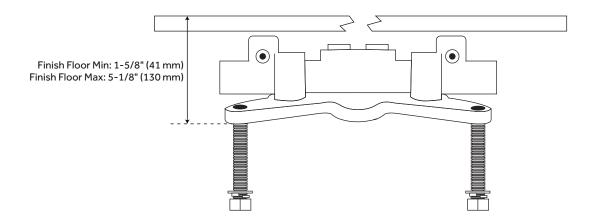


All dimensions and specifications are nominal and may vary. Use actual products for accuracy in critical situations.

# VILAMONTE OPTIONAL TUB FAUCET ROUGH-IN VALVE WITH STOPS

SKU: 448006 SHFSR2000WS





All dimensions and specifications are nominal and may vary. Use actual products for accuracy in critical situations.