SKU: 950611 Code: SH456078, SH457285, SH456079



FEATURES

Material: Aluminum Installation Type: Surface Mount On/Off Switch: No

LISTED ID: SH66253016TS, SH66235016TS, SH66224016TS

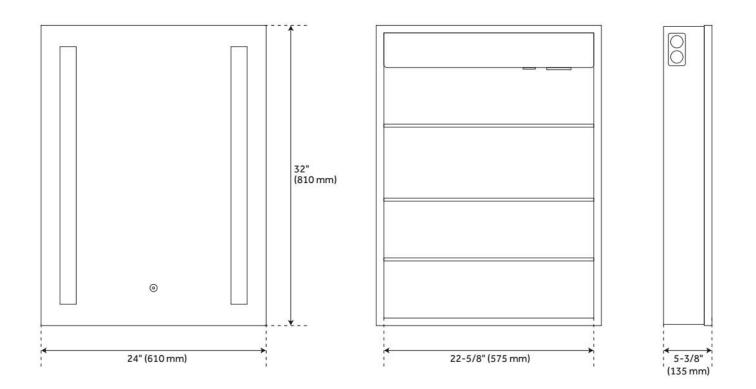


ADDITIONAL FEATURES

- All dimensions are (± 1/2").
- Durable French cleat mounting system included.
- To turn the mirror light ON, push the sensor on the mirror, hold for three seconds to begin to dim the LED lights. To find your desired brightness, continue pushing the sensor, the light will turn from 100% to 10%. Repeat until desired brightness is discovered.

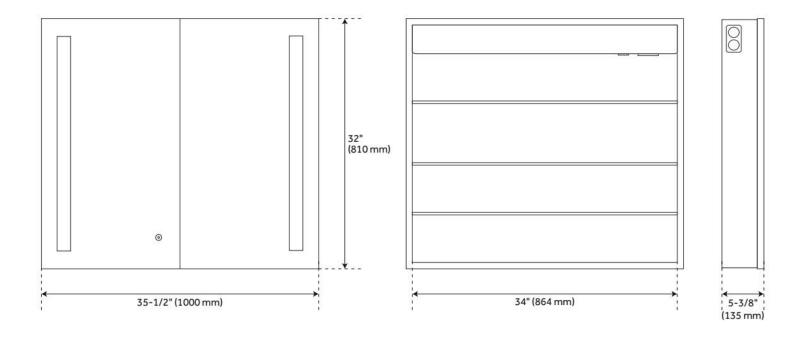
REVISED 8/6/2024

SKU: 950611 Code: SH456078, SH457285, SH456079

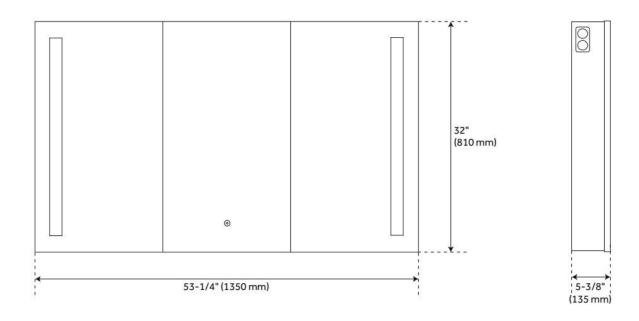



REVISED 8/6/2024

SKU: 950611 Code: SH456078, SH457285, SH456079



SKU: 950611 Code: SH456078, SH457285, SH456079





REVISED 8/6/2024

(ISI) SIGNATURE HARDWARE