120" BOWDEN TOP-MOUNT BARN DOOR HARDWARE KIT

SKU: 950681

Code: HBD5030X120, HBD5911



FEATURES

Design: Modern Length: 120" Height: 4-5/8" Depth: 2-1/4"

Mounting Hardware Included: Yes Mounting Hardware Concealed: No

Weight Limit (lbs): 220 Mounts From: Front

120" BOWDEN TOP-MOUNT BARN DOOR HARDWARE KIT

SKU: 950681

Code: HBD5030X120, HBD5911




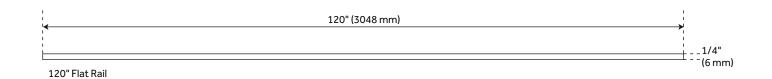
ADDITIONAL FEATURES

- Black barn door hardware kits are made of steel.
- Stainless steel barn door hardware kit is made of stainless steel.
- For doors up to 60" wide.
- Wheel: 2-3/4" diameter.
- Steel 1-1/4" diameter roller bearings.
- Track Size: 1/4" Steel, 1-1/2" x 60" (2).
- Strap Size: 1/4" Steel, 4" x 1-1/2".
- Optional Soft Close Adapter:
 - For use with flat rails.
 - Steel construction for long lasting durability.
 - · Keeps door from slamming when opening and closing.
 - Installs concealed behind the rail.
- Soft close kit includes:
 - Low profile soft close adapter left hand (1).
 - Low profile soft close adapter right hand (1).
 - Low profile soft close trigger (2).
 - Trigger screws (6).
 - Cone-point set screws (8).
 - Allen wrench for set screws (1).
 - Width: 12-11/16".
 - Depth: 1-1/4".
 - · Height: 1-1/8".

120" BOWDEN TOP-MOUNT BARN DOOR HARDWARE KIT

SKU: 950681

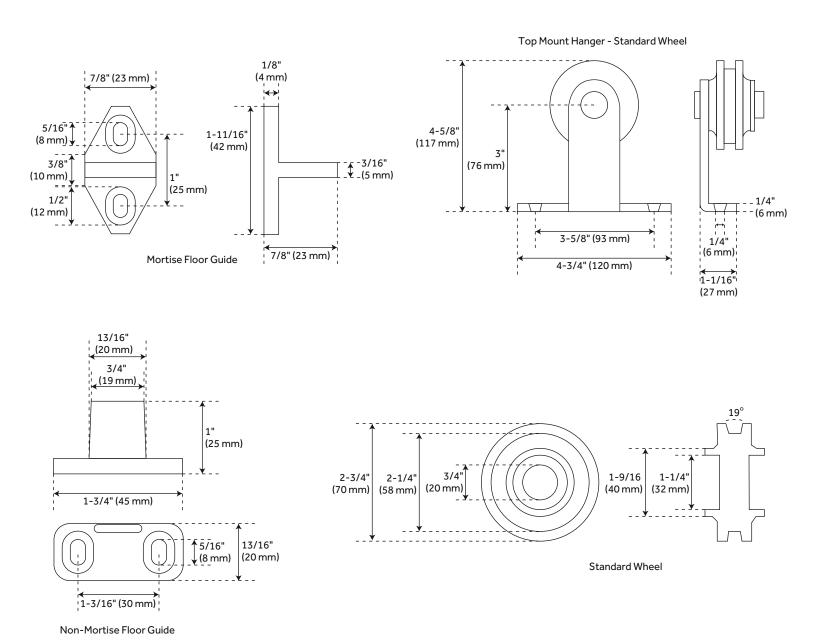




All dimensions and specifications are nominal and may vary. Use actual products for accuracy in critical situations.

120" BOWDEN TOP-MOUNT BARN DOOR HARDWARE KIT

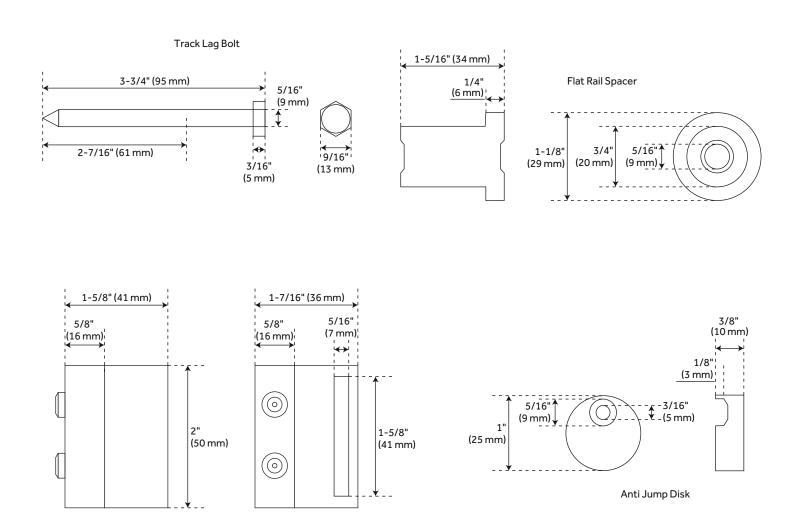
SKU: 950681



All dimensions and specifications are nominal and may vary. Use actual products for accuracy in critical situations.

120" BOWDEN TOP-MOUNT BARN DOOR HARDWARE KIT

SKU: 950681



All dimensions and specifications are nominal and may vary. Use actual products for accuracy in critical situations.

Flat Rail Stop Standard