48" RAKSHA HAMMERED COPPER JAPANESE SOAKING TUB

SKU: 953052

Code: SH473922,SH473923,SH473924,SH473928,SH473930,SH473931,SH473932,SH473936,SH479921,SH479922



CSA B45.12/IAPMO Z402



FEATURES

Design: Industrial

Product Finish: Antique Copper Patina

Material: Copper Length: 48" Width: 33-1/2" Height: 34"

Water Depth To Overflow: 26-1/2" Exterior Treatment: Hammered Interior Treatment: Hammered Metal Gauge/Thickness: 16 Gauge

Faucet Included: No

Shape: Oval

Water Depth to Rim: 29-1/4"

Tub Overflow: Yes
Tub Material: Copper
Tub Interior Length: 39"
Tub Interior Width: 30"

Tap Deck: No

Faucet Drillings: No Drillings Tub Weight Uncrated (lbs): 242 Tub Weight Crated (lbs): 352

REVISED 3/14/2024

48" RAKSHA HAMMERED COPPER JAPANESE SOAKING TUB

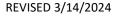
SKU: 953052

Code: SH473922,SH473923,SH473924,SH473928,SH473930,SH473931,SH473932,SH473936,SH479921,SH479922

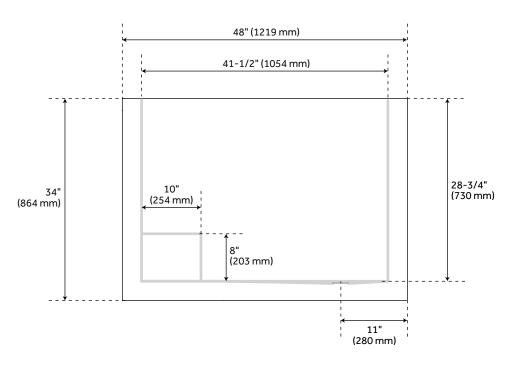


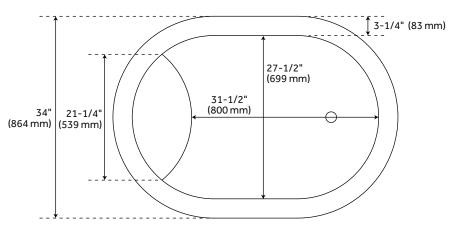
ADDITIONAL FEATURES

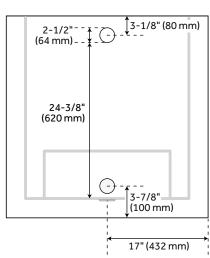
- Hand-polished finish.
- Patina applied using French hot process, so color is ingrained in the copper.
- Tubs are handmade and therefore unique. Expect slight variations in finish and dimensions (± 1").
- Requires wall-mount or floor-mount tub filler.
- Overflow drain includes a Standard overflow which remains open to allow water into the drain.
- To keep the tub in premium condition, it is recommended to not use anything abrasive for bathing or cleaning, including products like Epsom salts, bristle brushes, and harsh soaps.
- Optional Quick Connect Drop-In Drain Kit Includes:
 - Floor Plate, 1-1/2" PVC Pipe, 2" x 1-1/2" Trap Adapters, 1 Brass Threaded, 1 Brass Unthreaded Tailpiece and Plug.
 - Installs above your subfloor, but underneath your cement floor or tile, so you do not need access below the fixture.



48" RAKSHA HAMMERED COPPER JAPANESE SOAKING TUB







All dimensions and specifications are nominal and may vary. Use actual products for accuracy in critical situations.