GUNTHER FREESTANDING TUB FAUCET WITH HAND SHOWER

SKU: 953080

Code: SHGUFS2000G, SHGUFS2000G;SHFSR2000, SHGUFS2000G;SHFSR2000WS



FEATURES

Installation Type: Freestanding Features: Hand Shower Included

Design: Industrial Width: 11-3/8" Height: 47"

Base Plate Diameter: 5-1/2" Faucet Centers: Single-Hole

Handle Type: Lever

Flow Rate: 10.35 gpm (39.18 l/min) @ 80 psi

Height To Spout: 42-1/8"
Spout Reach: 8-1/8"

Hot and Cold Indicators: No Tub Faucet Material: Metal

ASME A112.18.1/CSA B125.1



GUNTHER FREESTANDING TUB FAUCET WITH HAND SHOWER

SKU: 953080

Code: SHGUFS2000G, SHGUFS2000G;SHFSR2000, SHGUFS2000G;SHFSR2000WS

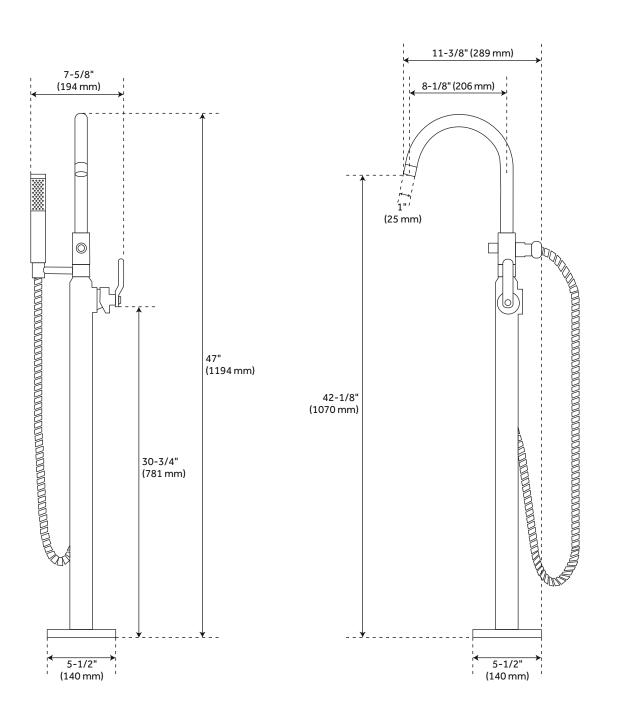


ADDITIONAL FEATURES

- Single function hand shower.
- Integral diverter to hand shower.
- Handshower includes factory installed backflow prevention check valve.
- Installation on an existing concrete slab will require cutting and concrete removal.

GUNTHER FREESTANDING TUB FAUCET WITH HAND SHOWER

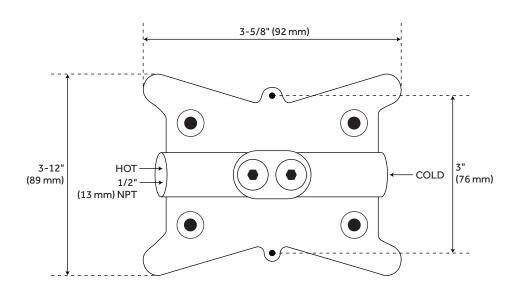
SKU: 953080 SHGUFS2000GPN

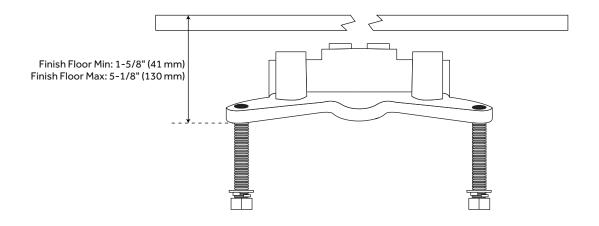


All dimensions and specifications are nominal and may vary. Use actual products for accuracy in critical situations.

GUNTHER OPTIONAL FREESTANDING TUB FAUCET ROUGH-IN VALVE

SKU: 446521 SHFSR2000WS

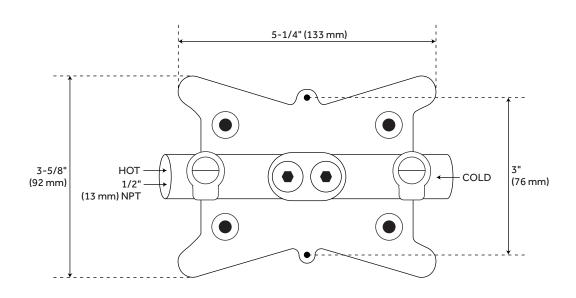


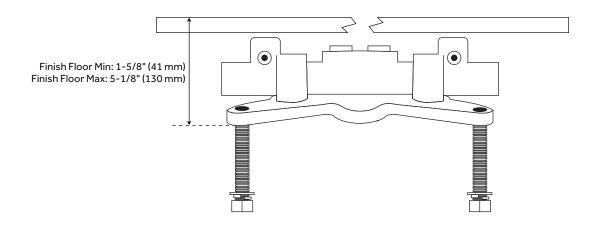


All dimensions and specifications are nominal and may vary. Use actual products for accuracy in critical situations.

GUNTHER OPTIONAL FREESTANDING TUB FAUCET ROUGH-IN VALVE WITH STOPS

SKU: 448006 SHFSR2000WS





All dimensions and specifications are nominal and may vary. Use actual products for accuracy in critical situations.