GUNTHER PRESSURE BALANCE SHOWER VALVE TRIM

SKU: 953081

Code: SHGU8010;SH4001, SHGU8010



FEATURES

Features: Pressure-Balanced

Design: Industrial Length: 7-5/16" Width: 3-3/4" Height: 7-5/16"

Assembly Required: No Handle Type: Lever Valve Trim Width: 7-5/16" Valve Trim Height: 7-5/16"

ASME A112.18.1/CSA B125.1



GUNTHER PRESSURE BALANCE SHOWER VALVE TRIM

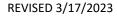
SKU: 953081

Code: SHGU8010; SH4001, SHGU8010



ADDITIONAL FEATURES

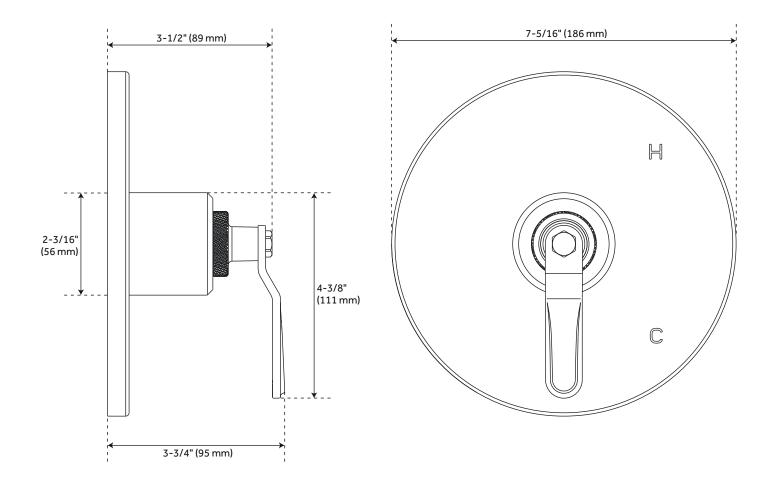
- Metal Handle.
- Optional Rough-in Valve:
 - Pressure balance valve with integral stops.
 - One-piece cartridge design for ease of maintenance.
 - · Back-to-back capability.
 - · Ceramic disc valve cartridge.
 - Cast bronze valve body.
 - · Adjustable temperature limit stop.
 - Quick remove plaster guard.
 - · Easy mounting brackets.



GUNTHER PRESSURE BALANCE SHOWER VALVE TRIM

SKU: 953081

SHGU8010, SHGU8010Z



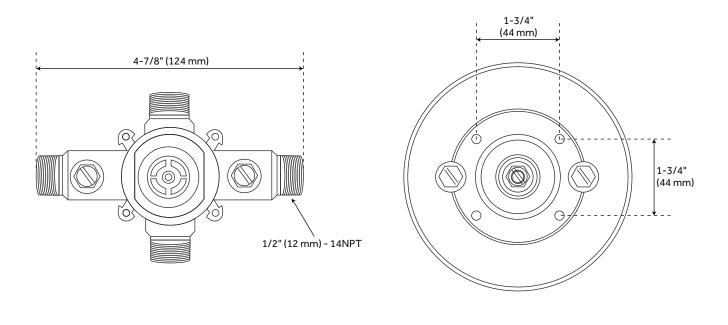
All dimensions and specifications are nominal and may vary. Use actual products for accuracy in critical situations.

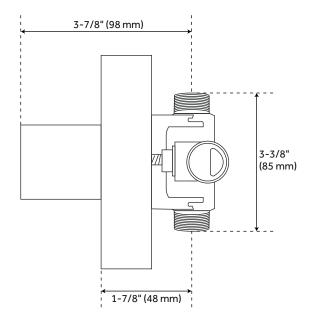


GUNTHER OPTIONAL ROUGH-IN VALVE FOR PRESSURE BALANCE SHOWER VALVE TRIM

SKU: 951350

SH4001





All dimensions and specifications are nominal and may vary. Use actual products for accuracy in critical situations.