
LENTZ PRESSURE BALANCE SHOWER SYSTEM WITH LEVER HANDLES

SKU: 953085-L

Code: SHLZ8010LH, SHLZLEV, SHRSB820RG, SHRSA120, SH4001



FEATURES

Features: Pressure-Balanced

Material: Brass Shape: Round Handle Type: Lever

Installation Type: Wall Mount Shower Head Installation Type: Wall

Shower Head Diameter: 8" Shower Head Material: ABS

Shower Head Spray: Single Function

Shower Arm Included: Yes Shower Arm Extension: 12" Shower Head IPS: 1/2" Shower Head Swivel: Yes Valve Trim Width: 6-3/4" Valve Trim Height: 6-3/4"

Shower Head Flow Rate: 1.8 gpm (6.8 L/min) @ 80 psi

LENTZ PRESSURE BALANCE SHOWER SYSTEM WITH LEVER HANDLES

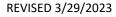
SKU: 953085-L

Code: SHLZ8010LH, SHLZLEV, SHRSB820RG, SHRSA120, SH4001



ADDITIONAL FEATURES

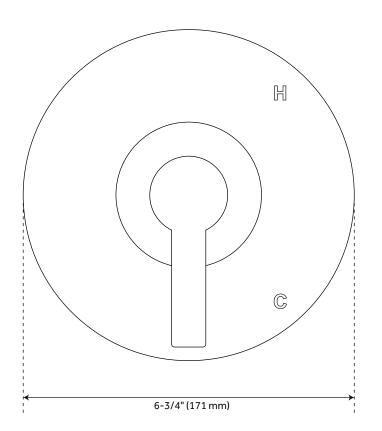
- Metal handle.
- Single function shower head (full spray).
- Easy clean rubber nozzles.
- Brass ball-joint.
- Brass constructed shower arm.
- Optional Rough-in Valve:
 - Pressure balance valve with integral stops.
 - One-piece cartridge design for ease of maintenance.
 - Back-to-back capability.
 - · Ceramic disc valve cartridge.
 - Cast bronze valve body.
 - Adjustable temperature limit stop.
 - · Quick remove plaster guard.
 - · Easy mounting brackets.

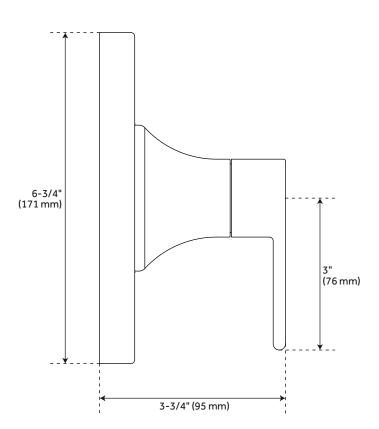


LENTZ PRESSURE BALANCE SHOWER VALVE TRIM

SKU: 953085-L

SHLZ8010LH, SHLZPBLEV

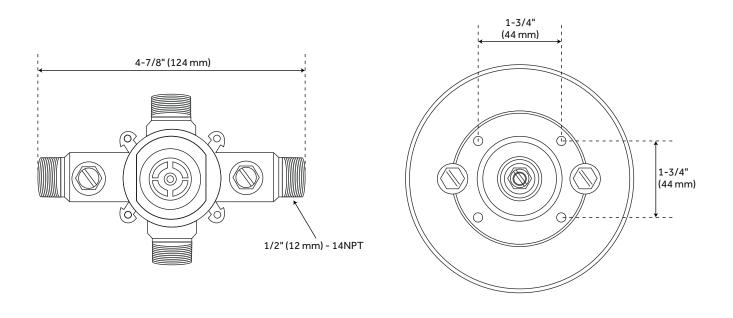


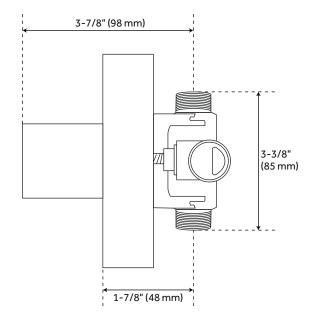


LENTZ OPTIONAL PRESSURE BALANCE SHOWER ROUGH-IN VALVE

SKU: 953085-L

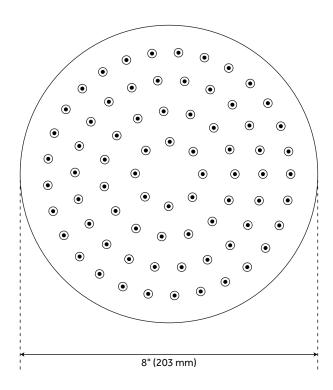
SH4001

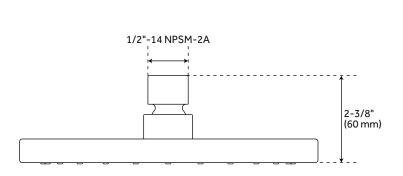




LENTZ RAINFALL SHOWER HEAD

SKU: 953085-L SHRSB820RG





LENTZ WALL-MOUNT SHOWER ARM

SKU: 953085-L SHRSA120

