BERWYN SINGLE-HOLE BATHROOM FAUCET

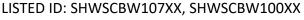
SKU: 953646

Code: SHWSCBW107



ASME A112.18.1/CSA B125.1
NSF/ANSI 372
NSF/ANSI 61
NSF/ANSI/CAN 61
CEC Listed
WaterSense by IAPMO

Massachusetts Accepted







FEATURES

Installation Type: Deck Mount

Design: Modern Material: Metal Length: 2-1/4" Width: 5-11/16" Height: 5-13/16"

Base Plate Length: 2-1/4" Assembly Required: No Faucet Centers: Single-Hole

Overflow Hole: Yes

Fits Drain Hole Size: 1-1/2"

Drain Included: Yes Faucet Material: Metal Handle Type: Lever Handle Length: 2-1/2" Base Plate Width: 2-1/4"

Flow Rate: 1.2 gpm (4.5L/min) @ 60 psi Max. Countertop Thickness: 3-5/16"

Height To Spout: 3-7/8" Spout Reach: 4-1/16" Swivel Spout: No

Handle Height: 5-13/16" Ceramic Disc Cartridges: Yes Hot and Cold Indicators: No Handle Material: Metal

Weight: 2

BERWYN SINGLE-HOLE BATHROOM FAUCET

SKU: 953646

Code: SHWSCBW107

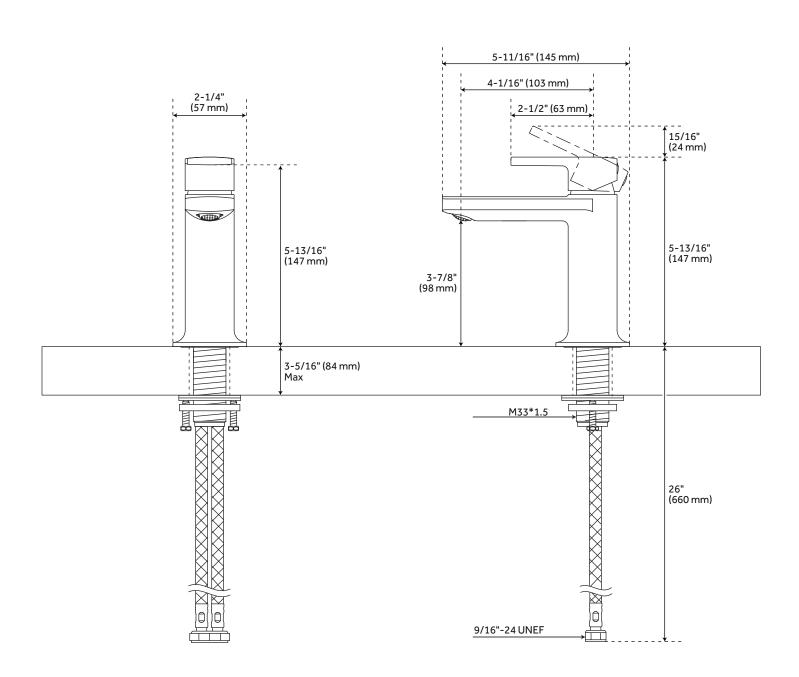


ADDITIONAL FEATURES

• Drain is only compatible with sinks that have an overflow.

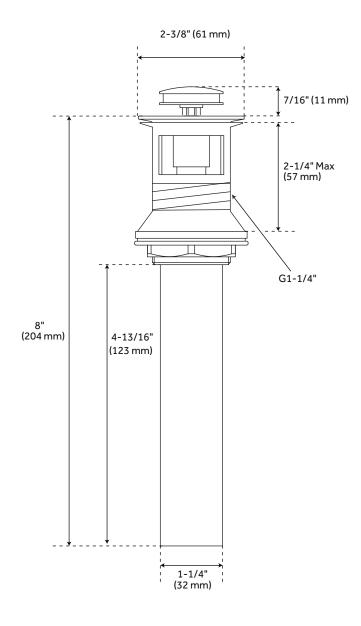
REVISED 1/22/2024

BERWYN SINGLE-HOLE BATHROOM FAUCET



All dimensions and specifications are nominal and may vary. Use actual products for accuracy in critical situations.

BERWYN DRAIN WITH OVERFLOW



All dimensions and specifications are nominal and may vary. Use actual products for accuracy in critical situations.