BERWYN PRESSURE BALANCE SHOWER SYSTEM

SKU: 953653

Code: SH4001, SHRS820R3G, SHBW80102, SHRSA123



ASME A112.18.1/CSA B125.1 WaterSense by IAPMO





FEATURES

Installation Type: Wall Mount

Features: Pressure-Balanced; Rough-In Included

Design: Modern Material: Metal

Assembly Required: Yes Handle Type: Lever

Shower Head Installation Type: Wall Mount

Number of Shower Heads: 1 Shower Head Material: Metal Shower Head Spray: Rainfall Shower Head Length: 7-7/8" Shower Arm Included: Yes Shower Arm Extension: 11-1/8" Shower Arm Height: 3-1/2" Shower Head IPS: 1/2" Shower Head Swivel: Yes Valve Trim Width: 6-3/4" Ceramic Disc Cartridges: Yes Hot and Cold Indicators: Yes Handle Material: Metal

Weight: 4 lbs

BERWYN PRESSURE BALANCE SHOWER SYSTEM

SKU: 953653

Code: SH4001, SHRS820R3G, SHBW80102, SHRSA123



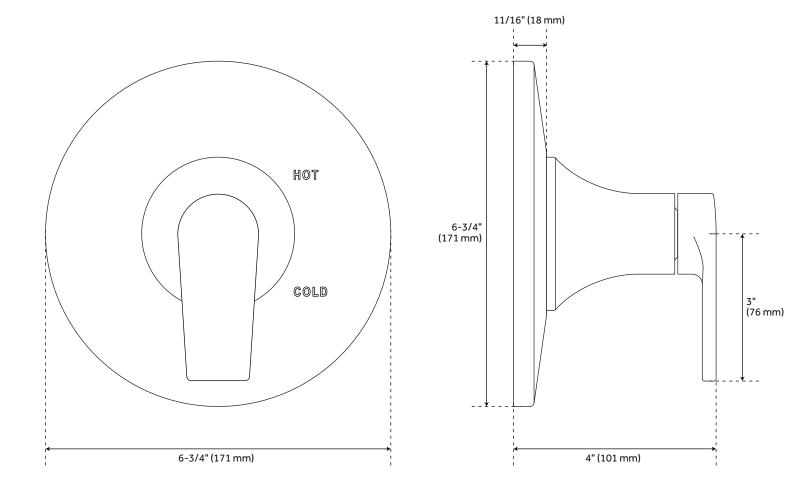
ADDITIONAL FEATURES

- All dimensions are (± 1/2").
- Single function 8" Rainfall shower head.
- 12" shower arm.
- Rough-in Valve:
 - Pressure balance valve with integral stops.
 - One-piece cartridge design for ease of maintenance.
 - · Back-to-back capability.
 - Ceramic disc valve cartridge.
 - · Cast bronze valve body.
 - · Adjustable temperature limit stop.
 - Quick remove plaster guard.
 - · Easy mounting brackets.



BERWYN PRESSURE BALANCE SHOWER VALVE TRIM

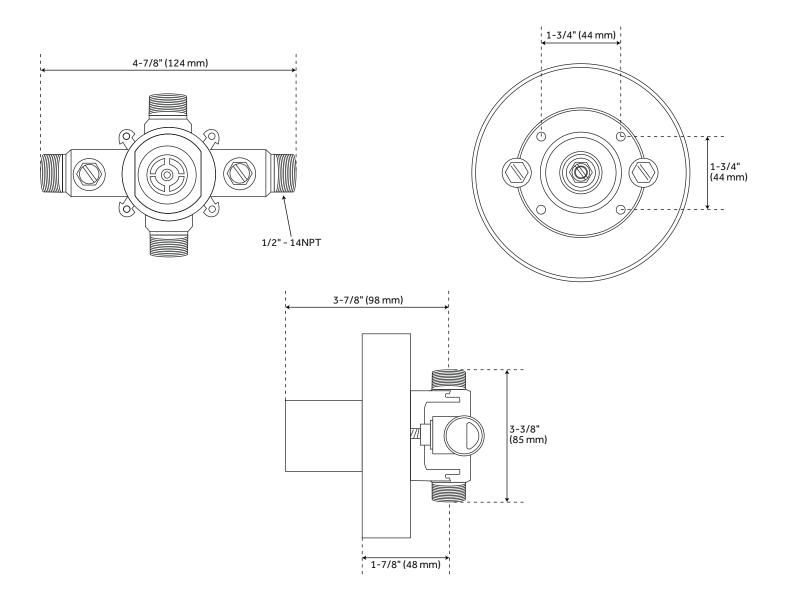
SKU: 953653 SHBW8010



PRESSURE BALANCE SHOWER ROUGH-IN VALVE


SKU: 953653

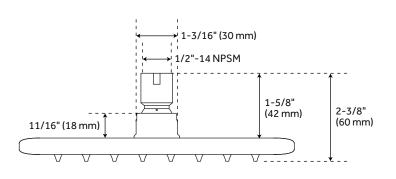
SH4001



BERWYN SOFT SQUARE RAINFALL SHOWER HEAD

SKU: 953653 SHRS820R2G





BERWYN SHOWER ARM

SKU: 953653 SHRSA121

