### LEXIA WALL-MOUNT BATHROOM FAUCET

SKU: 953764 Code: SHWSCLE207



ASME A112.18.1/CSA B125.1 NSF/ANSI 372 NSF/ANSI 61 ICC/ANSI A117.1 CEC Listed CALGreen





#### **FEATURES**

Installation Type: Wall Mount

Design: Modern Length: 6-1/4" Width: 9" Height: 6-1/4" Faucet Centers: 4" Overflow Hole: Yes Fits Drain Hole Size: 1-1/2"

Drain Included: Yes Faucet Material: Metal Handle Type: Lever Handle Length: 3-3/4"

Flow Rate: 1.2 gpm (4.5 L/min) @ 60 psi

Height To Spout: 2-1/2"
Spout Reach: 8-1/2"
Swivel Spout: No
Handle Height: 2-1/4"
Ceramic Disc Cartridges: Yes
Hot and Cold Indicators: No
Handle Material: Metal

## LEXIA WALL-MOUNT BATHROOM FAUCET

SKU: 953764 Code: SHWSCLE207



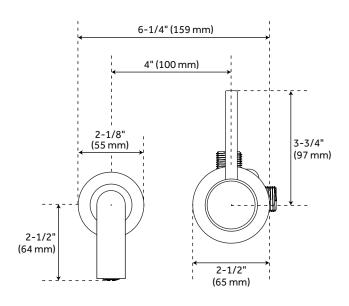
#### **ADDITIONAL FEATURES**

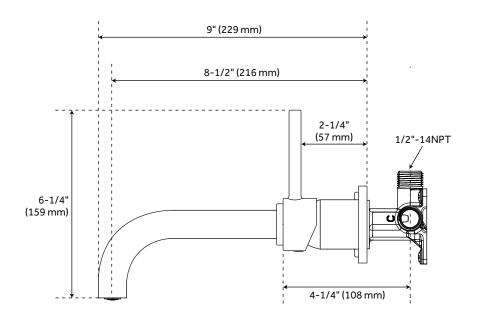
- For above-counter and wall-mount bathroom installations.
- Maximum wall thickness: 2-5/8".
- Push-activated brass pop-up over flow drain assembly included.

REVISED 10/5/2022

## LEXIA WALL-MOUNT BATHROOM FAUCET

SKU: 953764 SHWSCLE207

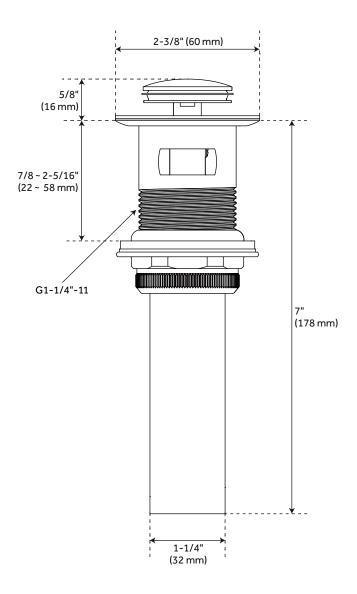




All dimensions and specifications are nominal and may vary. Use actual products for accuracy in critical situations.

# LEXIA WALL-MOUNT BATHROOM FAUCET POP-UP DRAIN

SKU: 953764 SHWSCLE207



All dimensions and specifications are nominal and may vary. Use actual products for accuracy in critical situations.