VASSOR PRESSURE BALANCE SHOWER VALVE

SKU: 953799

Code: SHVA8010, SH4001, SH488906, SH488936



FEATURES

Installation Type: Wall Mount

Material: Metal Height: 6-11/16" Assembly Required: Yes Faucet Material: Metal

Shape: Round Handle Type: Cross

Valve Trim Diameter: 6-11/16"

ASME A112.18.1/CSA B125.1 ASSE 1016 Type P WaterSense by IAPMO Massachusetts Accepted LISTED ID: SHVA8010*;SH4001





REVISED 1/23/2024

VASSOR PRESSURE BALANCE SHOWER VALVE

SKU: 953799

Code: SHVA8010, SH4001, SH488906, SH488936



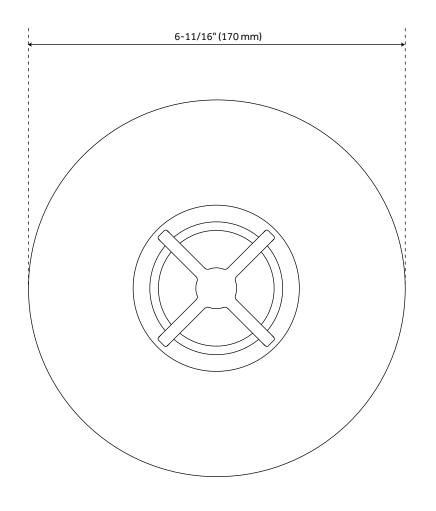
ADDITIONAL FEATURES

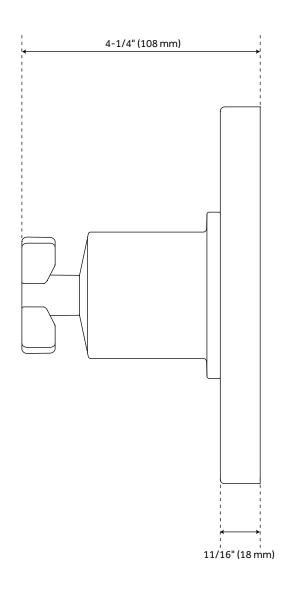
- Metal handle.
- Metal escutcheon.
- Optional Rough-in Valve:
 - Pressure balance valve with integral stops.
 - One-piece cartridge design for ease of maintenance.
 - Back-to-back capability.
 - Ceramic disc valve cartridge.
 - Cast bronze valve body.
 - o Adjustable temperature limit stop.
 - Quick remove plaster guard.
 - Easy mounting brackets.



REVISED 1/23/2024

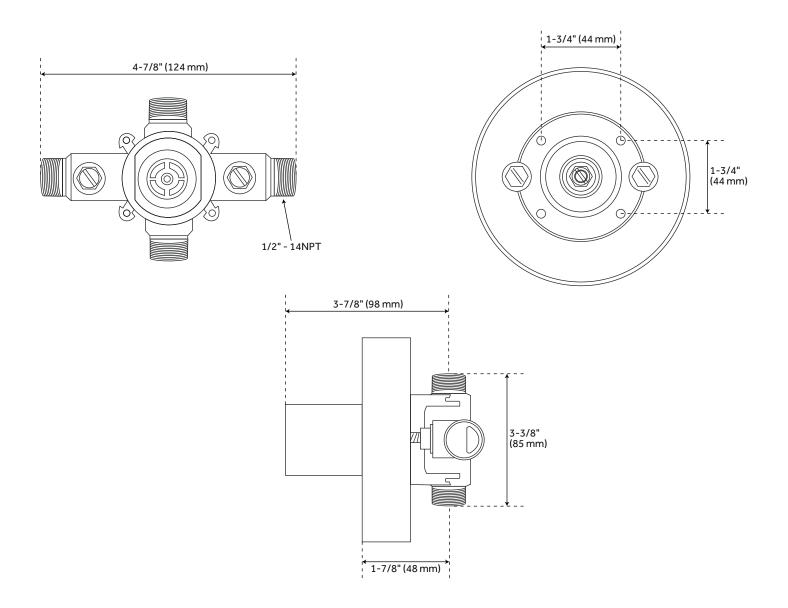
VASSOR PRESSURE BALANCE SHOWER TRIM





All dimensions and specifications are nominal and may vary. Use actual products for accuracy in critical situations.

VASSOR OPTIONAL PRESSURE BALANCE ROUGH-IN VALVE



All dimensions and specifications are nominal and may vary. Use actual products for accuracy in critical situations.