# VINODEL MEDICINE CABINET WITH MIRROR & ADJUSTABLE SHELVES

SKU: 954027

Code: SH485653, SH485652



### **FEATURES**

Material: Aluminum

Installation Type: Surface Mount, Recessed Mount

Door Opens: Right On/Off Switch: No

## **ADDITIONAL FEATURES**

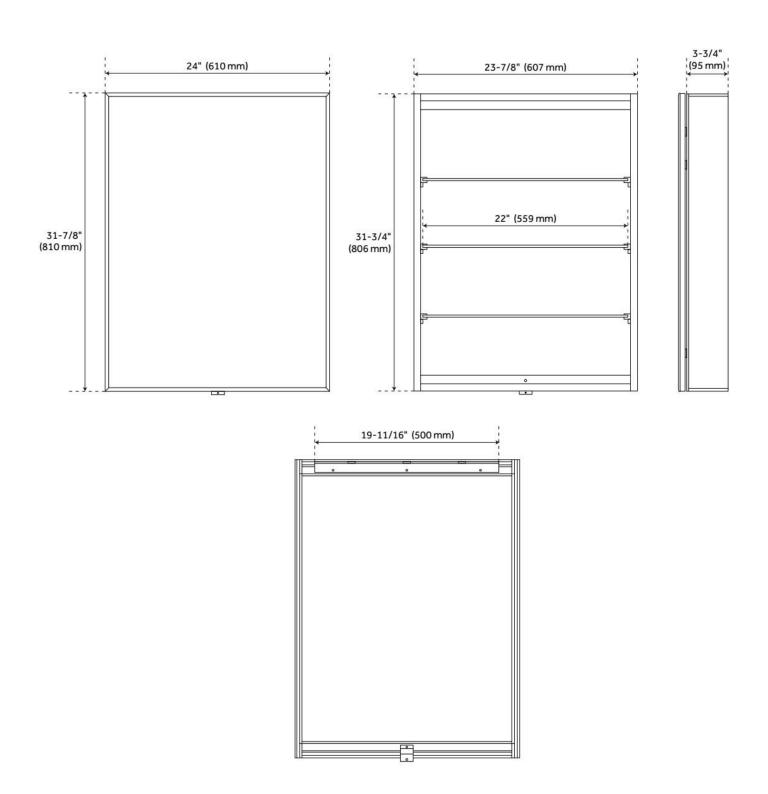
- Durable French cleat mounting system included.
- 24" Medicine Cabinet overall dimensions: 24" W x 31-7/8" H.
- 36" Medicine Cabinet overall dimensions: 36" W x 31-7/8" H.
- Cabinet only depth 3-3/4", full depth 5-1/4".
- All dimensions are (± 1/2").
- Side panels included for surface mount option, assembly required.
- Tempered glass shelves.
- Adjustable magnifying mirror inside door. (3x)
- Aluminum = AL6063.

REVISED 8/23/2024

# VINODEL MEDICINE CABINET WITH MIRROR & ADJUSTABLE SHELVES

SKU: 954027

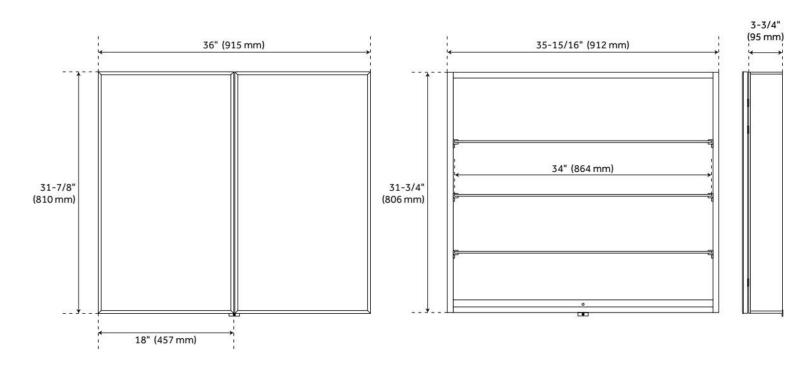
Code: SH485653, SH485652




# VINODEL MEDICINE CABINET WITH MIRROR & ADJUSTABLE SHELVES

SKU: 954027

Code: SH485653, SH485652





REVISED 8/23/2024